

MultiTest-i
Computer-controlled Test Frames
Tension & Compression Test Solutions



## MultiTest-i Range

The Mecmesin MultiTest-i range of test frames sets the standard in computer-controlled testing, operating through the power of Emperor™; easy-to-use yet powerful force testing and analysis software.

#### **Key features**

- Complete range from 2 N to 50,000 N
- · High speed data collection 1000 readings per second
- · Auto-loadcell recognition/configuration
- Extremely quiet operation
- IP splashproof membrane control panel with emergency stop button
- · Auxiliary 'event' input allows the software to recognise when switch contact is made or broken



#### Range of capacities

The MultiTest-i is available in a range of capacities to meet your exact testing requirement, from the entry-level single-column test stands, through to advanced twin-column test frames, which have been specifically designed to test large or high load samples and products. Extended height frames are also available for testing high elasticity materials.







MultiTest 5-i

### **Flexibility**

Intelligent loadcells mounted on the MultiTest-i test frame download test data synchronously at a rate of up to 1000 times a second, directly to a PC via the serial port. This ensures high accuracy of testing particularly where peak loads are being recorded.

Should your testing requirements change, a MultiTest-i can be easily and economically enhanced by using a different loadcell. All Mecmesin-i loadcells are quickly and easily interchangeable - just "plug-and-play".

Mecmesin also offer a wide range of standard grips and fixtures, to hold your specimen. Alternatively, a custombuilt fixture can be designed for your specific application.



Intelligent loadcell

#### **Key features: Machine Control**

- · Run to load, displacement, time or break detection
- · Cyclic testing
- Repeat sections of a program
- Intelligent command functions provide limitless test flexibility
- Operator prompt/delay/resume test facility
- Auto-return of crosshead at end of test



# intelligent command functions

#### **Key features: Data Acquisition**

- Extensive suite of calculations e.g. peak, average, minimum and area
- Real-time graphs with zoom and label function
- Comprehensive Pass/Fail analyses
- Variable arguments for programs and calculations
- Loadcell deflection compensation
- Automatic export to Excel and packages

If you have a tension or compression test, which demands any of these machine control or data acquisition features, one of the easy-to-use MultiTest-i test frames is the cost-effective solution.



Tensile testing



Crush testing

## The Power of Emperor™

Emperor™ software has been specifically designed to work with the MultiTest-*i* range of test frames for ultimate test performance. It combines ease-of-use with powerful programming tools making it ideal for simple, routine analysis on the factory floor and sophisticated test routines in the laboratory.

#### **Tests**

- Tension
- Flexure
- Tear

- Compression
- Stiffness
- Friction

#### **Applications**


- Elastomers
- Medical devices
- Plastics
- Springs
- Textiles

- Adhesion
- Packaging
- Rubber
- Switches
- Fasteners



Console Mode

Emperor™ has two operating modes - **Console mode** allows tests to be created very simply by selecting options from radio-buttons and drop-down boxes. A number of pre-configured calculations are available and can be included by simply clicking with the mouse. Console mode is ideal for use on the factory floor by operators who need only minimal training to load and run programs directly from one of the five "Favourite" buttons.



For more complex tests, the power of Emperor's<sup>™</sup> **Program Testing Mode** is available via a simple user interface.

Using the **Program Testing Mode**, the true power of Emperor™ software becomes evident. With Emperor™ software's comprehensive programming and calculation commands, it becomes a simple task to create customised test programs to evaluate the mechanical strength of components, products and materials.

#### Creating a program

The mode has an intuitive interface, which makes the whole test process easy to manage:

- · Setting-up test method
- · Running the test
- Making test report
- · Storing & exporting data

Toolbars simplify testing by helping operators navigate efficiently to key features.

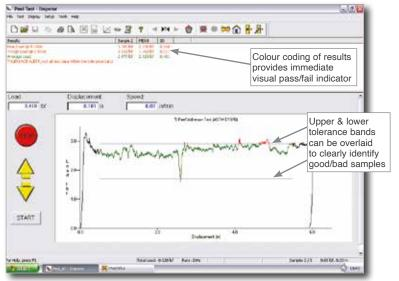


'Report' button

#### Performing a test

Emperor™ is supplied with a suite of library test programs for many typical test procedures. Within each test procedure the critical parameters, which determine whether a sample passes or fails, can be automatically detected e.g. peak load, average load, load at a certain displacement.

Test procedures can be initiated by selecting an existing library program or by choosing your own particular program from the Test menu. The library programs can be easily customised and tailored to meet specific testing needs and then saved in the testing library and recalled as needed - very useful for multiple sampling testing.

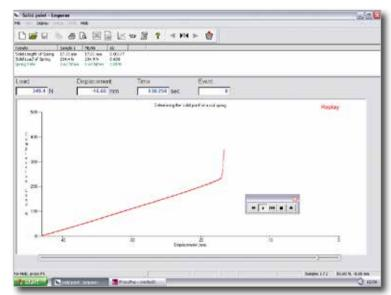


Tolerance band facility

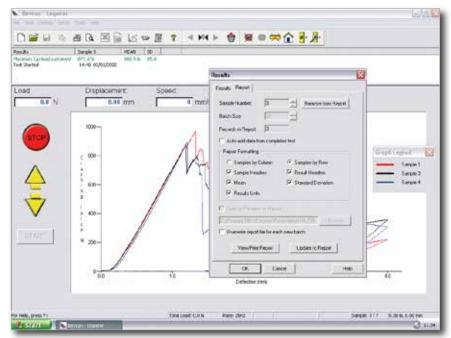
Emperor™ allows development of test procedures that are best-suited to individual testing needs. An operator can be prompted at any stage of the program to perform a specific action, so that step-by-step test routines become easy for semi-skilled users.

Another useful function is tolerance alerting. By setting up tolerance bands the option exists for detecting any data that do not fall within specification. In this case a "tolerance alert" warning will be flagged up on the results screen. There is also an additional facility for detecting when any particular result does not fall within predefined upper and lower limits.

A 'video replay' facility is included. A toolbar allows the accumulation of test data to be re-displayed in real time. 'Fast-forward' and 'return-to-start' buttons are provided. A timeline slider can be dragged to a suitable point, thus allowing critical parts of a test to be replayed as many times as necessary.



Video' replay screen



#### Reporting dialog box

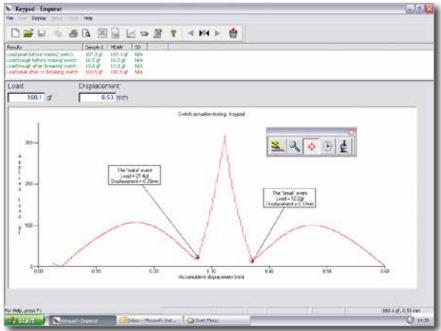
#### **Data analysis**

Emperors™ software capabilities are exceptional:

- · reporting, archiving and exporting of data
- fast accurate display & analysis of tension/compression data
- option to display test results graphically
- graphical interrogation enables calculations to be reviewed and changed

Results can be easily manipulated, stored and exported to other software packages such as Microsoft® Excel for trend analysis and reporting, if required.

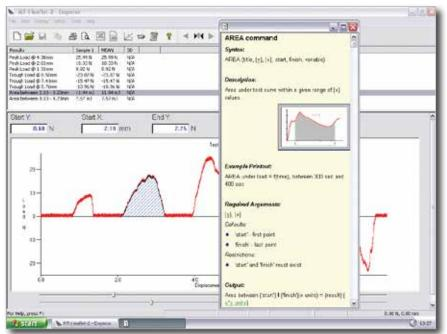
Emperor™ also benefits from a multi-level zooming facility, with timeline function allowing you to home-in on a portion of the curve which is of particular interest.



Cursor drop facility

Signals from external devices can also be incorporated into  $Emperor^{TM}$  via an 'event' input facility.

A switch for example, can be connected to this port and the state ('open' or 'closed') of this switch can be monitored - ideal for quantifying the 'feel' of buttons, control levers and other switches.



#### Ease-of-use

Emperor™ software is easy and intuitive to use. However, if required, there is a comprehensive Help system built into all aspects of the software and this is never more than a few clicks away. Once the Help system is opened, information can be found using a comprehensive index, a table of contents, text search facility and glossary of terms.

Review and 'fine-tune' calculations screen (+ Help facility)

The software sets new standards for flexibility and user-friendliness. For example, a comprehensive de-bugging facility enables messages, variables and graphs to be viewed on a real-time or step-by-step basis, so that the test process can be easily refined. Emperor™ also has an electronic notes function to enable test identification, user ID, batch, date and time information to be recorded.



#### **High-capacity load testing**

The MultiTest-i range of test frames combined with the power of Emperor™, offers a comprehensive solution to product, component or materials testing needs.

The twin-column MultiTest 10-i, 25-i and 50-i enables significantly larger-sized or high-load samples and products to be tested, while still fulfilling the requirements for ease-of-use in a production or quality laboratory environment.

## **Specifications**

MultiTest-i	0.5	1	2.5	5	10	25	50
TEST FRAME							
N	500	1000	2500	5000	10000	25000	50000
Rated kgf	50	100	250	500	1000	2500	5000
capacity lbf	110	220	550	1100	2200	5500	11000
Number of ballscrews	1	1	1	1	2	2	2
Speed mm/min	1 - 1000	1 - 1000	1 - 1000*	1 - 500	1 - 1000	1 - 1000**	1 - 400***
range in/min	(0.04 - 40)	(0.04 - 40)	(0.04 - 40)	(0.04 - 20)	(0.04 - 40)	(0.04 - 40)	(0.04 - 15)
Crosshead speed accuracy	,	$\pm 0.2\%$ of indicated speed or $\pm 20~\mu/\text{min}$ , whichever is greater****					
Distance between columns	-	-	-	-	400 mm (15.7")	400 mm (15.7")	420 mm (16.5")
Throat depth†	67 mm (2.6")	) 67 mm (2.6")	67 mm (2.6")	95 mm (3.7")	-	-	-
Vertical daylight ††	1267 mm (49.	9") 1067 mm (42")	588 mm (23.1")	710 mm (28.0")	1140 mm (44.9")	1140 mm (44.9")	1330 mm (52.4")
Height	1616 mm (64"	") 1416 mm (64")	941 mm (37")	1082 mm (42.6")	1500 mm (59.1")	1500 mm (59.1")	1931 mm (76")
Width	290 mm (11.4	4") 290 mm (11.4")	290 mm (11.4")	328 mm (12.9")	826 mm (32.5")	826 mm (32.5")	864 mm (34")
Depth	414 mm (16.0	3") 414 mm (16.3")	414 mm (16.3")	526 mm (20.7")	542 mm (21.3")	542 mm (21.3")	572 mm (22.5")
Weight	31 kg (68 lbs	27.5 kg (61 lbs)	24 kg (53 lbs)	38 kg (84 lbs)	140 kg (309 lbs)	140 kg (309 lbs)	285 kg (628 lbs)
Max. power requirement	120 watts	200 watts	250 watts	150 watts	450 watts	450 watts	450 watts
Voltage		230 V AC 50 Hz or 110 V AC 60 Hz					
LOAD MEASUREMENT							
Available N		2 to 50000 (14 models)					
loadcell kgf		0.2 to 5000 (14 models)					
ranges lbf		0.45 to 11000 (14 models)					
Loadcell measurement		±0.1% of full scale for loadcells from 2 N to 2.5 kN (see mecmesin.com for more information)					
accuracy		±0.2% of full scale for loadcells from 5 kN to 50 kN (see mecmesin.com for more information)					
Loadcell measurement		1.6500					
resolution		1:6500					
DISPLACEMENT							
Crosshead travel††	1186 mm (46.7	7") 986 mm (38.8")	507 mm (20")	590 mm (23.2")	950 mm (37.4")	950 mm (37.4")	1100 mm (43.3")
Positional accuracy per		±130 μm (±0.005") ±100 μm (±0.004")					)
300 mm (11.81") of trave	el	1100 μπ (20.000 )					
Displayed resolution		±0.01 mm (±0.0004")					
SOFTWARE							
Digital display of load/ler	Digital display of load/length/speed Yes						
Communication with test	stand		Via RS232 port or USB port (converter supplied)				
		harring the formation of the control of the					

SOFTWARE					
Digital display of load/length/speed	Yes				
Communication with test stand	Via RS232 port or USB port (converter supplied)				
Computer requirements	100 Mb available HD, CD-ROM plus available RS232 port/USB port				
Operating system (OS)	Compatible OS installed as listed; Windows® 2000, XP, Vista, 7, 8, and 10				
Sampling rate	Selectable from 1 kHz, 500 Hz, 100 Hz, 50 Hz and 10 Hz				
Secondary input	Event Input (switch), Digital control I/O Ports				
Dete cuteut	LPT1 (Printer port), RS232 Port (direct or via USB/Network converter in ASCII format)				
Data output	ASCII file (Export to spreadsheet, SPC package etc)				

† Measured on centre line of loadcell †† Measured without loadcell or grips

Note: See Technical Datasheet 431-343 for dimension drawings

10 - 35°C (50 - 95°F)

Yes Yes

#### **Common Specifications**

Operating temperature Humidity range Compensation for system movement Loadholding

Graphical representation

Output of test results to PC/Printer/Datalogger

Yes Yes - includes auto-export to Microsoft™ Excel

and via USB/Network Ports or Wireless Network RS232 via USB/Network converter in ASCII format

Normal industry and laboratory conditions

Communication with PLC/Digital Control Interface Yes - via programmable digital ports

6 Inputs + 6 Outputs

#### **Options**

Column gaiter Safety guard

available upon request



E&OE

<sup>\*</sup> 2.5 kN - above 2 kN, the recommended maximum speed is 750 mm/min (30 in/min) \*\* 25 kN - above 10 kN, the recommended maximum speed is 500 mm/min (20 in/min) \*\*\* 50 kN - above 25 kN, the recommended maximum speed is 250 mm/min (10 in/min)

<sup>\*\*\*\*</sup> See help.mecmesin.com for additional info

## **Mecmesin Motorised Test Frames Overview**

#### Potentiometer-controlled **Touch Screen Console** Computer-controlled Mulmfest 2.5 Load Rating Speed Range: 1 - 1000 mm/min Speed Range: 1 - 1000 mm/min Speed Range: 1 - 1000 mm/min Throat Depth: 67 mm Throat Depth: 67 mm Throat Depth: 67 mm 0.5 kN Travel: 1186 mm Travel: 1186 mm Travel: 1186 mm Speed Range: 1 - 1000 mm/min Speed Range: 1 - 1000 mm/min Speed Range: 1 - 1000 mm/min Throat Depth: 67 mm Throat Depth: 67 mm Throat Depth: 67 mm 1 kN Travel: 986 mm Travel: 986 mm Travel: 986 mm Speed Range: 1 - 1000 mm/min\* Speed Range: 1 - 1000 mm/min\* Speed Range: 1 - 1000 mm/min\* Throat Depth: 67 mm Throat Depth: 67 mm Throat Depth: 67 mm 2.5 kN Travel: 507 mm Travel: 507 mm Travel: 507 mm Speed Range: 1 - 500 mm/min Speed Range: 1 - 500 mm/min Throat Depth: 95 mm Throat Depth: 95 mm 5 kN Travel: 590 mm Travel: 590 mm Speed Range: 1 - 1000 mm/min Speed Range: 1 - 1000 mm/min Width between Columns: 400 mm Width between Columns: 400 mm 10 kN Travel: 950 mm Travel: 950 mm Speed Range: 1 - 1000 mm/min\*\* Speed Range: 1 - 1000 mm/min\*\* Width between Columns: 400 mm Width between Columns: 400 mm 25 kN Travel: 950 mm Travel: 950 mm Speed Range: 1 - 400 mm/min\*\*\* Speed Range: 1 - 400 mm/min\*\*\* Width between Columns: 420 mm Width between Columns: 420 mm 50 kN Travel: 1100 mm Travel: 1100 mm

E&OE

<sup>\* 2.5</sup> kN - recommended maximum speed when testing above 2 kN is 750 mm/min (30 in/min)

<sup>\*\* 25</sup> kN - recommended maximum speed when testing above 10 kN is 500 mm/min (20 in/min)

<sup>\*\*\* 50</sup> kN - recommended maximum speed when testing above 25 kN is 250 mm/min (10 in/min)

## **Applications**

#### The MultiTest-i range of motorised test stands can be used for a number of applications:

- Compressive testing
- Deformation testing
- Extension testing
- Materials testing
- Medical device testing
- Packaging testing
- Spring testing
- · Tensile testing
- Textile testing
- Top-load testing



Packaging testing

Mecmesin's range of testing equipment has been successfully used in a number of different industry sectors including:



adhesives & coatings



construction



consumer packaging



cosmetics & personal care



education



electrical & electronic



fabric & textiles



food & agriculture



general engineering



home & office



medical & veterinary



product safety



sport & leisure



transit packaging




automotive & aerospace

For further information and case studies regarding applications or products please visit our website: www.mecmesin.com or call: +44 (0) 1403 799979









Textile testing

Materials testing

Spring testing

Extension testing

#### **Testimonials**

"In the absence of an 'industry standard' measurement for the performance of our product, it was necessary to develop our own. It was only by modifying 'off the shelf' equipment that we were able to arrive at the perfect solution. Mecmesin offered total, cost-effective support throughout this process. I have, and will continue to recommend them to others."

S. Checkley e-Medix - Precision Medical Engineering

"We purchased the MultiTest 10-i to test 80% of the springs, which we have in our railcars. The system is very easy-to-use and the program is convenient to test. Also the support of A&D Korea was very positive."

S C Yoon Seoul Metropolitan Railway Transit Corporation

### Calibration, Service & Repair

Offering a prompt service, our calibration, service & repair centre is able to deal with all your force & torque testing equipment and gauges from Mecmesin and other manufacturers. All gauges and loadcells are supplied with calibration certificates traceable to UK National Standards to meet ISO requirements.

#### **Support Services**

- Comprehensive international network of distributors
- 24 month warranty
- · Website support
- · Calibration, service & repair centre
- · On-site installation and training
- · Grips & accessories
- · Application support



In-house calibration



On-site calibration



#### Mecmesin - a world leader in affordable force and torque testing solutions

Since 1977, Mecmesin has assisted thousands of companies achieve enhanced quality control in design and production. The Mecmesin brand represents excellence in accuracy, build, service, and value. In production centres and research labs worldwide, designers, engineers, operators, and quality managers endorse Mecmesin force and torque testing systems for their high performance across countless applications.

#### www.mecmesin.com



The Mecmesin global distribution network guarantees your testing solution is rapidly delivered and efficiently serviced, wherever you are.



DISTRIBUTOR STAMP

Head Office - UK Mecmesin Limited	France Mecmesin France	Germany Mecmesin GmbH		
w: www.mecmesin.com e: sales@mecmesin.com	w: www.mecmesin.com/fr e: contact@mecmesin.fr	w: www.mecmesin.com/de e: info@mecmesin.de		
North America Mecmesin Corporation	Asia Mecmesin Asia Co. Ltd	China Mecmesin (Shanghai) Pte Ltd		
w: www.mecmesin.com/us	w: www.mecmesin.com/th	w: www.mecmesin.com/zh		
e: info@mecmesincorp.com	e: sales@mecmesinasia.com	e: sales@mecmesin.cn		
	brochure ref: 431-237-14			