

Helixa-í

Precision Torque Testing System



Helixa-í Overview

Mecmesin's Helixa torque tester provides the ideal solution for measuring low and medium torque variations on a variety of delicate or finely-engineered products. Its sensitivity and precise alignment make it suitable for testing high quality assemblies such as those found in the cosmetics, jewellery, electronics, pharmaceutical and medical industries.

Why choose Mecmesin?

Mecmesin has been designing, manufacturing and supplying precision force and torque testing systems and instruments for over 35 years. The full range of Mecmesin torque testing equipment includes simple hand-held sensors and displays right through to PC-controlled test stands driven by powerful control and acquisition software.

With an unrivalled network of distributors in over 50 countries, we are able to provide local technical expertise with full training and after-sales support.



Interchangeable intelligent torque cells

Helixa torque cells (HTC) are quick and easy to fit to the Helixa test frame.

The capacity and calibration details of the individual torque cell are auto-detected by the Emperor control software, ensuring that set-up and use of the system is simplicity itself.

Choose from a range of 7 different HTC torque cells allowing you to measure from a few mN.m up to 6 N.m with an unrivalled accuracy of ±0.5% of full scale.

Each HTC is supplied complete with a calibration certificate, traceable to national standards.



Helixa-i

Key features

control versatil comple

Precision fixtures for securing even

the lightest samples. Custom fixtures

Counterbalance for eliminating the weight of a grip being applied to a sample. Significant when testing precise torque at low forces

Load tray for applying a predefined axial load e.g. when push-off twist testing child-resistant closures



Protective bellows prevents ingress

Interchangeable Helixa torque cell (HTC). Quick and easy to fit. Models from 0.1 N.m to 6 N.m capacity

Controlled by Mecmesin's

requirements

powerful Emperor™ software.

Comprehensive programming and results analysis to suit your test

Easy positioning crosshead

also available

for quick adjustment and locking when changing test sample

Precision alignment with torque cell for optimum accuracy, and repeatability, adjustable to each fixture combination. Essential when testing at extremely low torque

High quality construction Manufactured under ISO 9001 quality standards with a

two-year warranty and CE declaration of conformity

Emergency Stop Button for safety and compliance

LED power indication

Helixa-i

Direction control keys

for quick orientation of sample

* PC not supplied

Fused mains power inlet at back with on/off rocker switch

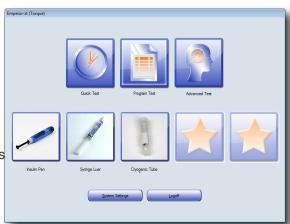
The Power of Emperor™

Emperor™ Software has been specifically designed to work with Mecmesin test frames for ultimate test performance. It combines ease of use with powerful programming tools, making it equally suitable for simple, routine analysis in the QC laboratory and sophisticated test routines in the design department. Emperor™ controls the entire test sequence, acquires the data measurement, performs calculations, returns and reports results.

Flexible – Choice of 2 Program Modes Console Testing Mode

The Console Testing Mode is designed for ease-of-use by operators on the production floor, ideal for repetitive, routine testing.

- Easy-to-use with minimal training 'Simplicity itself' one button launches the test
- Fast access to 5 favourite tests customised icons ensinstant test selection



Program Testing Mode

Using the Program Testing Mode, the true power of Emperor™ software becomes evident. This mode has an intuitive interface, which makes the whole test process easy to manage:

- · Setting-up the test method
- · Running the test
- · Making a test report
- · Storing & exporting data

With Emperor™ software's comprehensive programming and calculation commands, it becomes a simple task to create customised test programs to evaluate the mechanical strength of components, products and materials.

Toolbars simplify testing by helping operators navigate efficiently to key features.



Creating a Program

Using Emperor™ you can create basic tests through to sophisticated cyclic, event-triggered and conditional programs

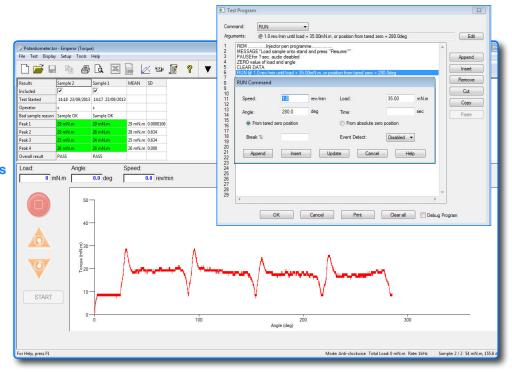
- Design & tailor your torque test to your precise needs
- · Intuitive, easy-to-learn user interface
- · Create pass/fail criteria for test samples

The test creation wizard is extremely user-friendly, with fully comprehensive commands to control the Helixa from test start to finish. Full parameters of measurement, including data acquisition rate and system behaviour, are set and saved with each test program.

Performing a Test

- Select from a library of test procedures
- · Samples & operators can be tagged for traceability
- · Restricted levels of access between supervisor and operator avoids accidental tampering with test programs
- Toolbars allow quick access to commonly-used functions

Digital I/O ports can be used to start, pause or stop a sequence, enabling tests to be semi-automated. An external 'event input' is also available to detect the torque/angle at which an electrical connection is made or broken. particularly useful when testing rotary switches.

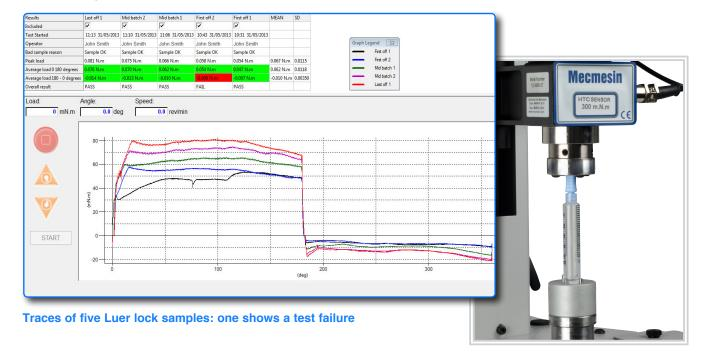


Data Analysis

Examine measurement data by using a wide range of calculations within Emperor™ to report test results. Detect and evaluate sample characteristics and compare against tolerance criteria for acceptability.

- Extensive range of user-definable calculations
- · Easy-to-read, comprehensive display of test results with colour-coded Pass/Fail notification
- · Real-time graphs with overlays in multiple colours and legends
- · Simple print function provides an instant record
- · Video replay facility to help identify critical points. Ideal for post-test analysis of product and component testing

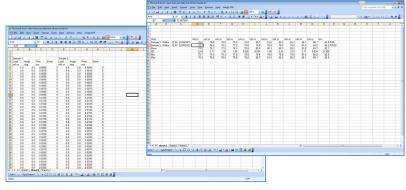
Samples can be viewed and analysed individually or as a batch. For more sophisticated R&D analysis new calculations can be added to identify material characteristics.

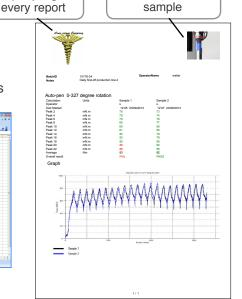


Reports & Exporting

- · Automatic export of data to Microsoft Excel® and SPC packages
- Select standard reports or create your own customised templates
- Use 'Print PDF' icon to create quick PDF report
- · Collect data at 1000 times per second for detailed records and results with every sample







Customise reports

with image of test

Applications

The Helixa is designed for precision torque applications, where torque forces may be very small and where accuracy is paramount.

A selection of applications include:

Precision bearings

Cosmetics containers (e.g. lipstick barrels)

Medical devices (e.g. Luer fittings and dosage devices)

Insert your

company logo in

Light torsion springs

Rotary electronics controls and components

Watch components

Luer lock connectors



Precision medical devices



Cosmetics packaging



Rotary electronic components and controls



Watch components



Light torsion springs



Helixa-xt Console-controlled version

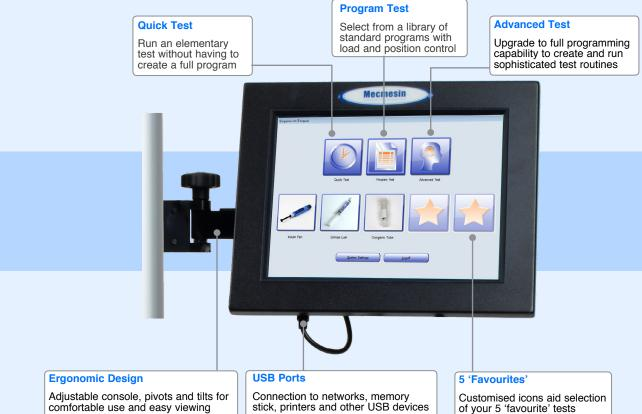
Unlike the Helixa-i controlled by a separate PC, the Helixa-xt is fitted with a touch-screen console for full measurement control



Helixa-xt **Features and Benefits**

Where thoughput and ease-of-use are paramount, it combines precision with the simplicity and convenience afforded by a touch-screen display.

- (1) Single button program selection for running your 5 most popular tests
- (2) Compact size takes up minimal space in lab.
- (3) Ideal for repeated, routine testing
- (4) Rapid throughput saves time and money
- (5) Security settings to limit user access for 'master' or 'operator' use



Standards

Whether testing using international standards and methods, or against your own design standards, the accuracy and repeatability of the Helixa will always give you reliable results.



The Helixa is an ideal tester for assessing new product development against specification. Its precision alignment adjustment for specific fixtures and samples will give reliable and repeatable testing. The Emperor™ test control and analysis software is powerful and flexible enough for everything from simple single-turn events through to sophisticated and cyclic test profiles under defined axial load.

The Helixa is also the perfect solution for standard methods where axial force is also applied, such as in security closures.

Frequently, it is not just a peak torque or event that is required, but a full and detailed extended profile. The precision of the Helixa combined with the Emperor™ data presentation can fully characterise the torque and friction in the rotation of parts.



Typical Standards

- BS EN 1707 / ISO 594 (ISO 80369): Conical fittings with a 6% (Luer) taper for syringes, needles and certain other medical equipment. Slip and lock fittings
- ISO 11608: Needle-based injection systems for medical use
- · ASTM D3810: Minimum application torque of type IA child-resistant closures
- ASTM D3968: Monitoring of rotational torque of type IIIA child-resistant closures
- ASTM D3198: Application and removal torque of threaded or lug-style closures

... and many more



Accessories

Mecmesin engineers have many years experience in designing and manufacturing custom-built fixtures and can provide you with a bespoke solution for the Helixa.



Standard Accessories

The Helixa has a set of standard accessories for testing straightforward applications

(to be ordered separately):



- **Upper Plate**
- Lower Plate
- V-jaws
- Lightweight Chuck
- Self-centring Vice
- X-Y Positioning Stage



Helixa mounting plate Threaded holes allow fitting of sample holding fixtures

Upper Plate = part no: 432-601 Lower Plate = part no: 432-600

shown with V-shape jaws part no: 432-602



Custom Accessories

In most situations the Helixa will be used on smaller and precision-engineered components that cannot be held in standard fixtures due to their unique form.

Concentricity in a torque test is only as good as the least precisely-held part. Plastics components especially must be carefully fixtured to prevent distortion by the grip.

Whilst we can supply a wide range of standard fixtures, for precision torque testing it is likely that you will require customised fixtures. At Mecmesin we have experienced engineers who can work with you to design and manufacture custom solutions specifically for your applications, or integrate fixtures you already have.

The examples shown below are representative of our capability, showing upper and lower fixtures for specific products.







Luer lock fixture







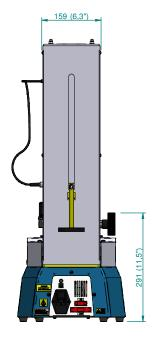
Specifications

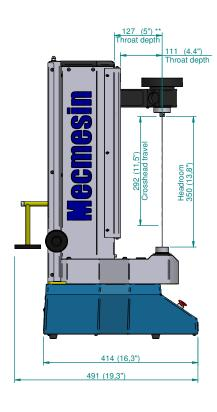
TORQUE TRANSDUCER (HTC) RANGE		0.1 N.m	0.2 N.m	0.3 N.m	1.0 N.m	1.5 N.m	3.0 N.m	6.0 N.m
N	۱.m	0 - 0.1	0 - 0.2	0 - 0.3	0 - 1.0	0 - 1.5	0 - 3.0	0 - 6.0
	gf.cm	0 - 1	0 - 2	0 - 3	0 - 10	0 - 15	0 - 30	0 - 60
	bf.in	0 - 0.9	0 - 1.8	0 - 2.7	0 - 8.9	0 - 13.3	0 - 26.5	0 - 53.1
AXIAL ALIGNMENT				_				
Total runout (without fixtures)				Bette	r than ±0.25	mm		
SPEED								
Speed range		0.1 to 30 rev/min (clockwise or anticlockwise)						
Speed accuracy		±0.2% of indicated speed						
Speed resolution					0.1 rev/min			
TORQUE MEASUREMENT (USING Emperor™)							
Torque accuracy				±0	.5% of full so	ale		
Torque resolution		1:6500						
Torque units display		mN.m, N.cm, N.m, kgf.cm, gf.cm, ozf.in, lbf.ft, lbf.in						
Sampling rate		1,000 Hz, 500 Hz, 100 Hz, 50 Hz, 10 Hz						
DISPLACEMENT								
Maximum displacement (from tared position)					2500 revs			
Displacement accuracy					0.1°			
Displacement resolution		0.2°						
System resolution		0.045°						
DIMENSIONS								
Height					758 mm			
		290 mm (Helixa-í)						
Width		586 mm (Helixa-xt)						
Depth		414 mm (without external weight hanger)						
		505 mm (with external weight hanger and weights)						
					350 mm			
Headroom (without fixtures)					292 mm			
Crosshead travel		127 mm (without bellows)						
Throat depth		111 mm (with bellows)						
Weight		28 kg (Helixa-ί)						
				32	2 kg (Helixa-:	xt)		
STATIC WEIGHTS (max allowed)								
Rear counterbalance				4	0 N (maximu	m)		
Torque cell mass platen				6	0 N (maximu	m)		
COMMUNICATIONS								
Digital I/O				6 in	put, 6 output	(TTL)		
Printer/datalogger outputs, and results file transf (Helixa- xt only)	er			ļ	RS232 and U	SB		
Network communications (Helixa-xt only)		Ethernet RJ45						
		USB for external wireless connectivity						
POWER SUPPLY								
Maximum input power					120 W			
Voltage				230 V AC 5	0 Hz, or 110	V AC 60 Hz		
OPERATING ENVIRONMENT								
Recommended temperature range				+10° to	+35° C (50°	to 95° F)		
Humidity			Normal in	dustry and la	boratory con	ditions, non o	ondensing	
NOISE EMISSIONS					< 70 db (A)		-	
Noise emissions				Les	s than 70 db	(A)		

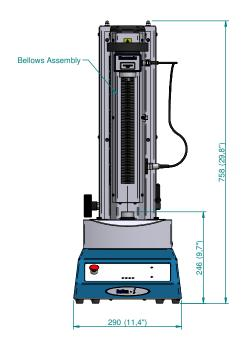
Mecmesin reserves the right to alter equipment specifications without prior notice. E&OE

Specifications

Helixa-í



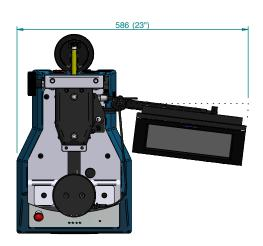




**Note: Throat depth can be increased by removing bellows assembly

Helixa-xt **Dimensions**







Mecmesin - a world leader in affordable force and torque testing solutions

Since 1977, Mecmesin has assisted thousands of companies achieve enhanced quality control in design and production. The Mecmesin brand represents excellence in accuracy, build, service, and value. In production centres and research labs worldwide, designers, engineers, operators, and quality managers endorse Mecmesin force and torque testing systems for their high performance across countless applications.

www.mecmesin.com



Algeria	Hungary
Argentina	India
Australia	Indonesia
Austria	Iran
Bangladesh	Ireland
Belgium	Israel
Brazil	Italy
Bulgaria	Japan
Cambodia	Korea
Canada	Kosovo
Chile	Laos
China	Latvia
Colombia	Lebanon
Costa Rica	Lithuania
Croatia	Macedonia
ch Republic	Malaysia
Denmark	Mexico
Ecuador	Morocco
Egypt	Myanmar
Estonia	Netherlands
Finland	New Zealand
France	Norway
Germany	Paraguay
Greece	Peru

Philippines Poland Portugal Romania Russia Saudi Arabia Serbia Singapore Slovakia Slovenia South Africa Spain Sri Lanka Sweden Switzerland Syria Taiwan Thailand Tunisia Turkey UK Uruguay Vietnam

The Mecmesin global distribution network guarantees your testing solution is rapidly delivered and efficiently serviced, wherever you are.

Cze



S 58553

DISTRIBUTOR STAMP

Mecmesin reserves the right to alter equipment specifications without prior notice.

E&OE

Head Office - UK Mecmesin Limited	France Mecmesin France	Germany Mecmesin GmbH
w: www.mecmesin.com e: sales@mecmesin.com	w: www.mecmesin.fr e: contact@mecmesin.fr	w: www.mecmesin.de e: info@mecmesin.de
North America Mecmesin Corporation	Asia Mecmesin Asia Co., Ltd	China Mecmesin (Shanghai) Pte Ltd
w: www.mecmesincorp.com e: info@mecmesincorp.com	w: www.mecmesinasia.com e: sales@mecmesinasia.com	w: www.mecmesin.cn e: sales@mecmesin.cn
	brochure ref: 431-432-02	